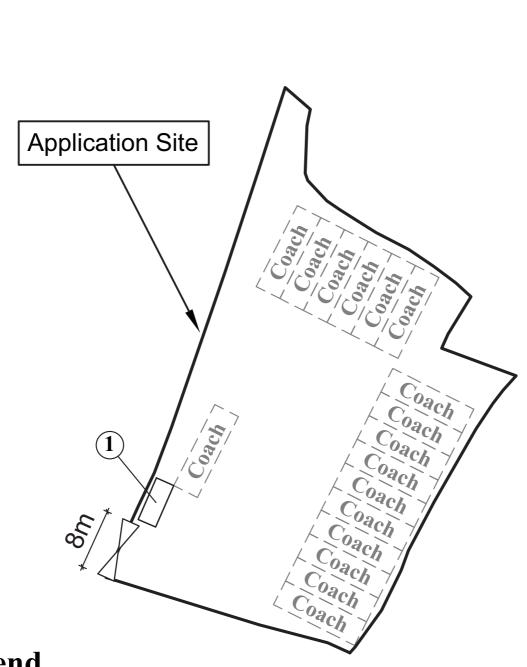


Viewpoint 1 on Plan 6



Viewpoint 2 on Plan 6



Legend

Vehicular Ingress/ Egress

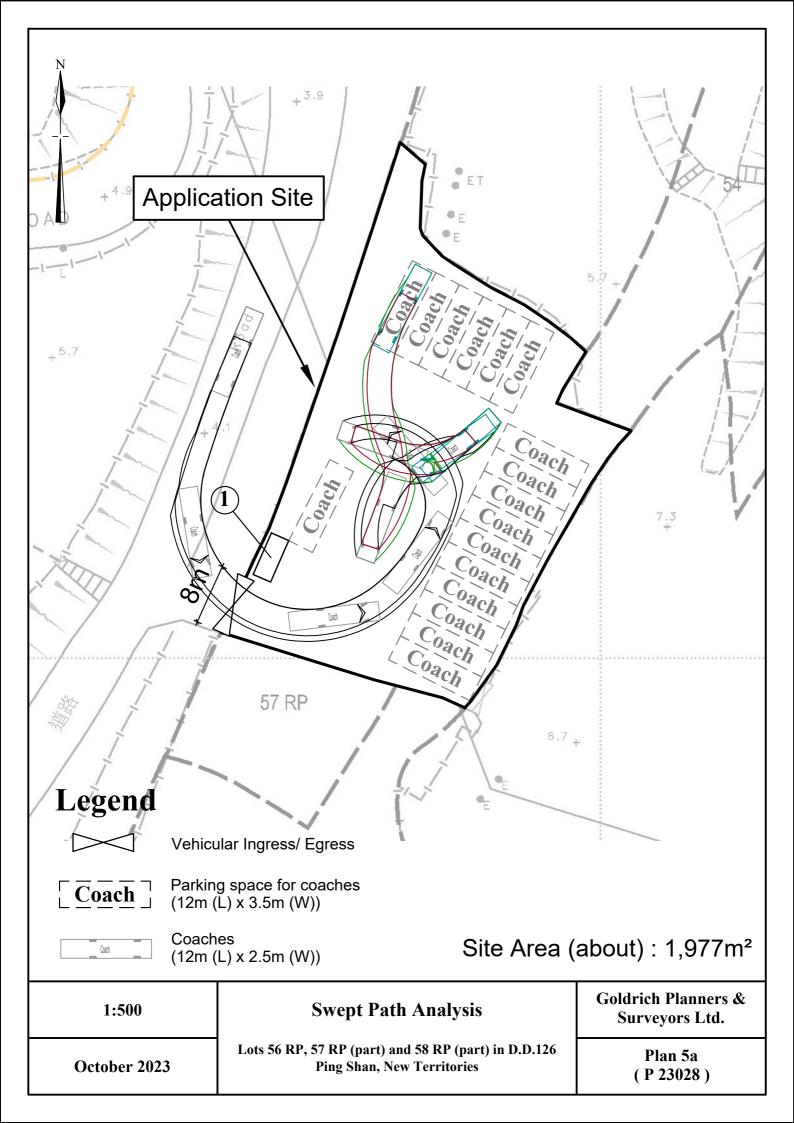
 $\begin{bmatrix} \overline{Coach} \end{bmatrix}$

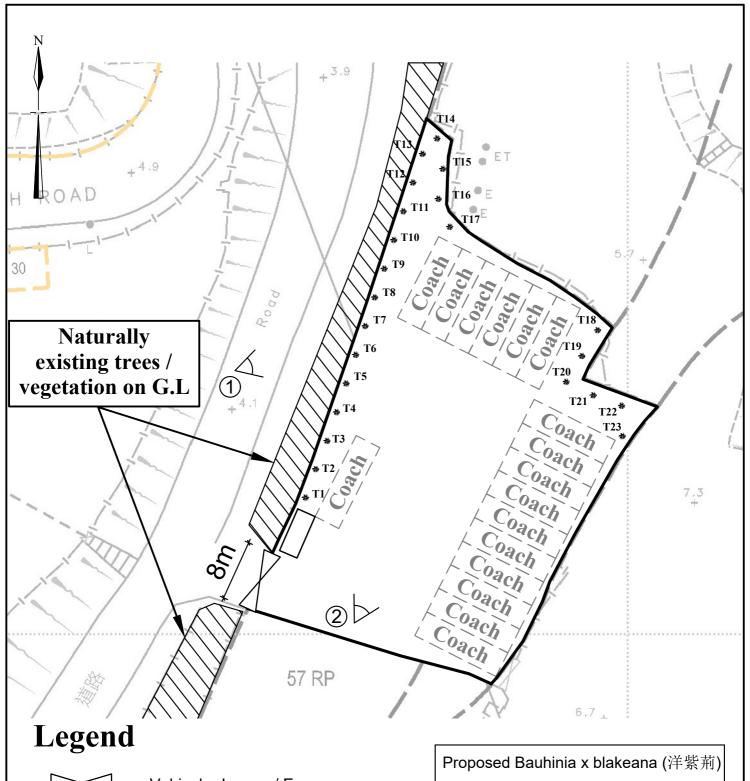
Parking space for coaches (12m (L) x 3.5m (W))

Site Area (about): 1,977m²

No.	Structure / Use	Floor Area (about)	Covered Area (about)	No. of Storeys	Height
1 Ancillary Office		<u>15m²</u>	<u>15m²</u>	1	<3m
	Total Area (about) :	15m²	15m²		

1:500	Layout Plan	Goldrich Planners & Surveyors Ltd.
October 2023	Lots 56 RP, 57 RP (part) and 58 RP (part) in D.D.126 Ping Shan, New Territories	Plan 3a (P 23028)







Vehicular Ingress/ Egress



Parking space for coaches (12m (L) x 3.5m (W))



Viewpoint of photographs



Proposed Bauhinia x blakeana

Proposed Bauhinia x blakeana (洋紫荊)			
Spacing (Centre to Centre)	min. 4m		
Min. Size (Height)	2.75m		
Quantity	23		

Site Area (about): 1,977m²

1:500	Landscape Proposal	Goldrich Planners & Surveyors Ltd.
October 2023	Lots 56 RP, 57 RP (part) and 58 RP (part) in D.D.126 Ping Shan, New Territories	Plan 6 (P 23028)